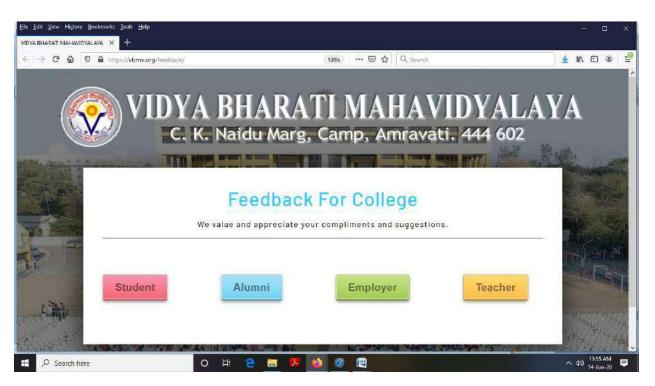
Feedback Committee Report 2019-20

Feedback Type: Online

Website address: https://www.vbmv.org/

Direct Link URL : https://vbmv.org/feedback/

Screen Shot of Online Feedback Panel:



Summary of Statistics of Feedback Received:

S. N.	Feedback Category	Total numbers of Stakeholder recorded feedback	Average Opinions of Answer in Percentage
1	Students' Feedback	2212	91.54%
2	Teachers' Feedback	114	94.70 %
3	Alumni Feedback	57	94.72 %
4	Employer Feedback	15	83.33 %

Average Rating of All Stakeholders Feedback Response found to be 91.07 %

Scale for Opinion of All Stakeholders found to be at Rank A (100-80).

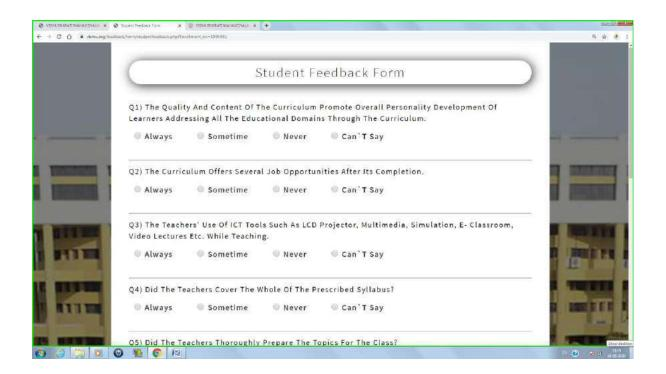
Feedback Committee Report 2019-20

Category : Students' Feedback

Total number of Students' recorded feedback : 2212

Total number of questions attempted : 10

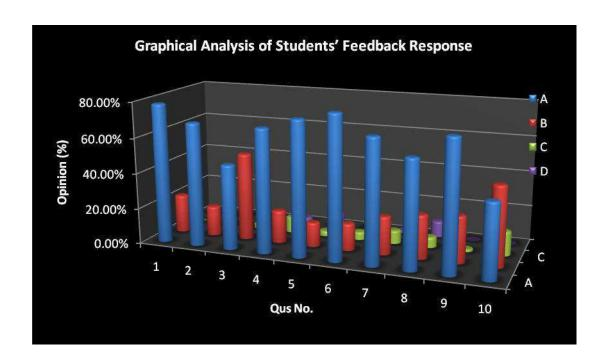
Feedback Type : Online



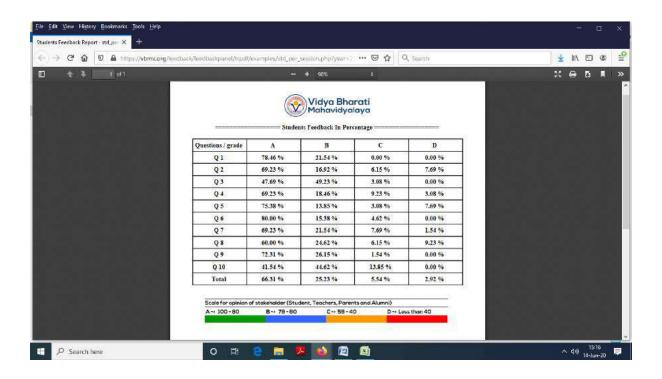
Tabular Analysis of Students' Feedback Response

Qus.	Nature of Question	Opinions of Answer in Percentage				Scale of	% of
No.		Α	В	С	D	Opinion	Opinion
01	The quality and content of the curriculum promote overall personality development of learners addressing all the educational domains through the curriculum	Always 78.46%	Sometime 21.54%	Never 0.00%	Can't Say 0.00%	Always and Sometime	100.00
02	The Curriculum offers several job opportunities after its completion	Always 69.23%	Sometime 16.92%	Never 6.15%	Can`t Say 7.69%	Always and Sometime	86.15%
03	The teachers' use of ICT tools such as LCD projector, multimedia, simulation, eclassroom, video lectures etc. while teaching.	Always 47.69%	Sometime 49.23%	Never 3.08%	Can`t Say 0.00%	Always and Sometime	96.92%
04	Did the teachers cover the whole of the prescribed syllabus?	Always 69.23%	Sometime 18.46%	Never 9.23%	Can't Say 3.08%	Always and Sometime	87.69%
05	Did the teachers thoroughly prepare the topics for the class?	Always 75.38%	Sometime 13.85%	Never 3.08%	Can`t Say 7.69%	Always and Sometime	89.23%
06	Did the teachers motivate you to ask the questions in the class?	Always 80.00%	Sometime 15.38%	Never 4.62%	Can`t Say 0.00%	Always and Sometime	95.38%
07	Did the teachers ask you to take up questions from the exercises in the textbook?	Always 69.23%	Sometime 21.54%	Never 7.69%	Can`t Say 1.54%	Always and Sometime	90.77%
08	Did the teachers discuss with you your performance in examinations?	Always 60.00%	Sometime 24.62%	Never 6.15%	Can`t Say 9.23%	Always and Sometime	84.62%
09	Did the teachers teach you consulting books and notes in the class?	Always 72.31%	Sometime 26.15%	Never 1.54%	Can`t Say 0.00%	Always and Sometime	98.46%
10	Did the teachers give you extra time after the class?	Always 41.54%	Sometime 44.62%	Never 13.85 %	Can't Say 0.00%	Always and Sometime	86.16%
11	Suggestions if any	Recorded					
	Average Rating						91.54%

Scale for opinion of stakeholder (Student, Teachers, Parents and Alumni)			
A-> 100-80	B→ 79-60	C → 59 - 40	D -> Less than 40
N			



Screen Shot of Online Analysis of Students' Feedback Response



Analysis Report on the Students' Feedback received (2019-20)

We have received feedback from 2212 numbers of students' through online process by web

link Website address: https://www.vbmv.org/

Direct Link URL : https://vbmv.org/feedback/

Average Rating of Students' Feedback Response found to be at 91.54% Scale for Opinion of Students' found to be at Rank A (100-80).

The following are observations on students' feedback;

- 1. The topics and assignments were thought by teachers are at an appropriate level of difficulty and excellences.
- 2. The College campus should be digital and more effective Wi-Fi.
- **3.** The frequency of group discussions should be increased.
- **4.** Uses of ICT tools by teachers should be increased.
- **5.** More numbers of Laser printers are needed.
- **6.** There should be improvement in cleanness at the college washrooms.

Feedback Committee Report 2019-20

Category : Teachers' Feedback

Total number of Teachers' recorded feedback : 114

Total number of questions attempted : 14

Feedback Type : Online



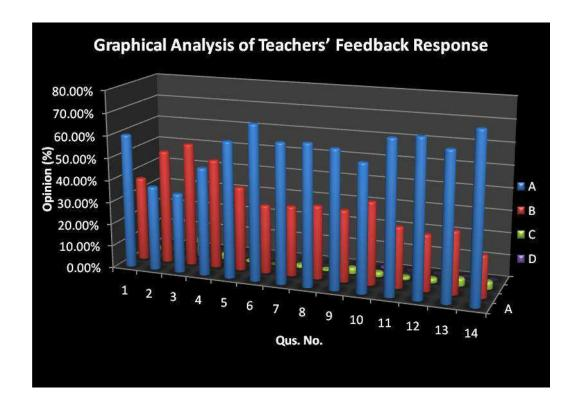
Tabular Analysis of Teachers' Feedback Response

Qus.	Nature of Question	Opinions of Answ	er in Percent	age		Scale of	% of
No.		Α	В	С	D	Opinion	Opini on
01	The syllabus is designed in a way to inculcate scientific temper, democratic, moral, social and spiritual values in the minds of learner	Strongly Agree 60.14%	Agree 37.76%	Partially Agree 2.10%	Not Agree 0.00%	Strongly Agree and Agree	97.90
02	The syllabus is sufficient and efficient to bridge the gap between industry standards, current global scenario and academics.	Strongly Agree 37.76%	Agree 51.05%	Partially Agree 11.19%	Not Agree 0.00%	Strongly Agree and Agree	88.81 %
03	The timely coverage of syllabus is possible in the allotted number of teaching hours.	Strongly Agree 35.66%	Agree 55.24%	Partially Agree 9.09%	Not Agree 0.00%	Strongly Agree and Agree	90.90
04	The curriculum is designed to promote student centric methods, such as experiential learning, participative learning and problem solving methodologies for enhancing learning experiences.	Strongly Agree 48.25%	Agree 48.95%	Partially Agree 2.80%	Not Agree 0.00%	Strongly Agree and Agree	97.20
05	I have been relishing teaching and adding to my knowledgebase in the college since my appointment.	Strongly Agree 60.84%	Agree 37.76%	Partially Agree 0.70%	Not Agree 0.70%	Strongly Agree and Agree	98.60
06	The academic environment and the ambiance in the college is highly favourable.	Strongly Agree 69.23%	Agree 30.77%	Partially Agree 0.00%	Not Agree 0.00%	Strongly Agree and Agree	100.0
07	The department always motivates and exhorts me to present papers in National and International Conferences.	Strongly Agree 62.24%	Agree 31.47%	Neither Agree nor Disagree 1.40%	Not Agree 1.40%	Strongly Agree and Agree	93.71
08	I am always given opportunity to contribute at various levels in conferences/ workshops organized in the college.	Strongly Agree 62.94%	Agree 32.87%	Neither Agree nor Disagree 0.70%	Not Agree 0.00%	Strongly Agree and Agree	95.81
09	I am always encouraged to give suggestions for improvement in teaching and learning in the departmental meetings.	Strongly Agree 61.54%	Agree 32.17%	Neither Agree nor Disagree 2.80%	Not Agree 0.00%	Strongly Agree and Agree	93.71

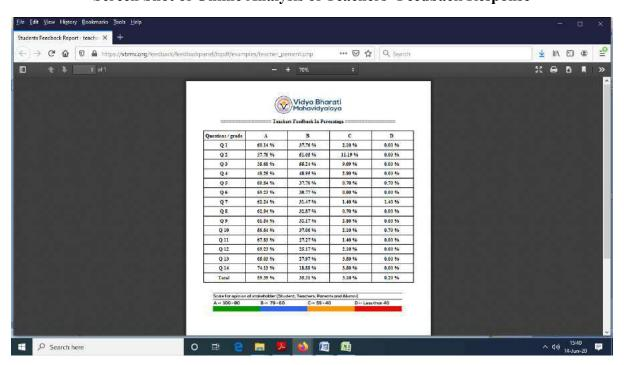
10	The HOD always gives due considerations to my	Strongly Agree	Agree	Neither Agree nor Disagree	Not Agree	Strongly Agree and	93.70
	academic issues and other grievances integrity.	56.64%	37.06%	2.10%	0.70%	Agree	
11	The infrastructure for IT applications in teaching and	Strongly Agree	Agree	Neither Agree nor Disagree	Not Agree	Strongly Agree and	95.10 %
	learning is adequate and works effectively.	67.83%	27.27%	1.40%	0.00%	Agree	
12	The college gives me opportunity to participate and	Strongly Agree	Agree	Neither Agree nor Disagree	Not Agree	Strongly Agree and	94.40
	contribute in various committees and forum.	69.23%	25.17%	2.10%	0.00%	Agree	
13	The facilities (convenience, wi-fi and cafeteria) in the	Strongly Agree	Agree	Neither Agree nor Disagree	Not Agree	Strongly Agree and	93.00
	college are adequate and excellent.	65.03%	27.97%	3.50%	0.00%	Agree	
14	The college library has adequate and relevant books	Strongly Agree	Agree	Neither Agree nor Disagree	Not Agree	Strongly Agree and	93.01
	in my subject and purchase them in time.	74.13%	18.88%	3.50%	0.00%	Agree	
15	Suggestions if any	Recorded					
	Average Rating						94.70%

Scale for opinion o	f stakeholder (Student	Teachers, Parents and	Alumni)
A-> 100-80	B→ 79-60	C→ 59-40	D → Less than 40
<u> </u>			

Graphical Analysis of Teachers' Feedback Response



Screen Shot of Online Analysis of Teachers' Feedback Response



Analysis Report on the Teachers' Feedback received (2019-20)

We have received feedback from 114 numbers of Teachers' through online process

by web link Website address: https://www.vbmv.org/

Direct Link URL : https://vbmv.org/feedback/

Average Rating of Teachers' Feedback Response found to be at 94.70% Scale for Opinion of Teachers' found to be at Rank A (100-80).

The following are the observations on teachers' feedback;

- 1. Vidyabharati Mahavidyalaya is one of the reputed institute from SGB Amravati University, Amravati and having very conducive environment for staff and students to grow their academic aspirations.
- 2. Students' interaction with industries should be increased.
- 3. Requirement of Departmental library.
- **4.** Requirement of drinking water facility in the Department

.

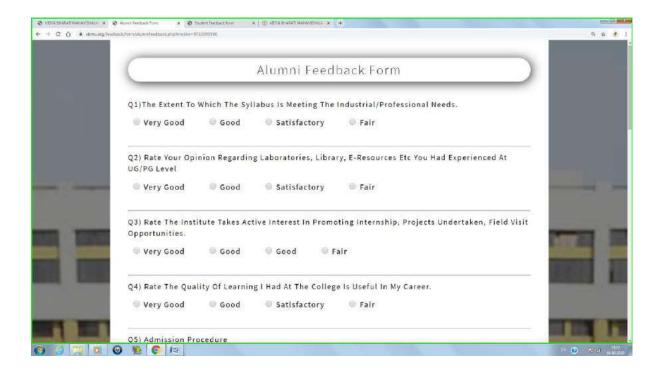
Feedback Committee Report 2019-20

Category : Alumni Feedback

Total number of Alumni recorded feedback : 57

Total number of questions attempted : 15

Feedback Type : Online

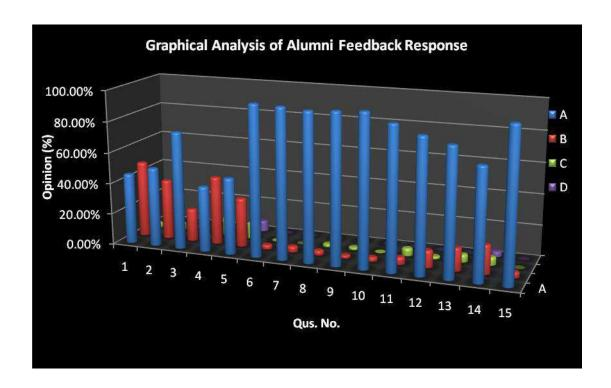


Tabular Analysis of Alumni Feedback Response

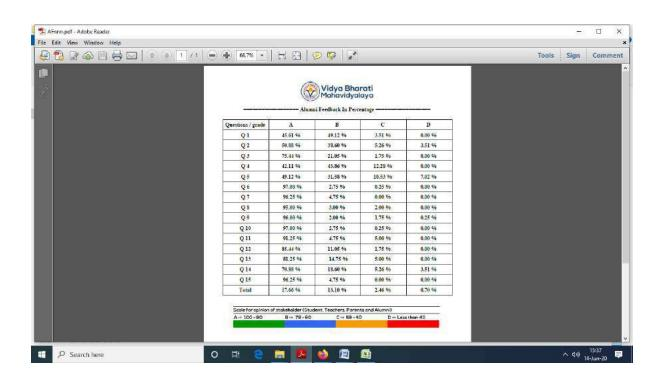
Qus.	Nature of Question	Opinions of Ar	nswer in Percen	tage		Scale of	% of
No.		Α	В	С	D	Opinion	Opinion
		Very Good	Good	Satisfactory	Fair		
1	The extent to which the syllabus is meeting the industrial/professional needs	45.61%	49.12%	3.51%	0.00%	Very Good and Good	94.73%
2	Rate your opinion regarding laboratories, library, e-resources etc you had experienced at UG/PG level.	50.88%	38.60%	5.26%	3.51%	Very Good and Good	89.48%
3	Rate the institute takes active interest in promoting internship, projects undertaken, field visit opportunities	75.44%	21.05%	1.75%	0.00%	Very Good and Good	96.49%
4	Rate the quality of learning I had at the college is useful in my career.	42.11%	43.86%	12.28%	0.00%	Very Good and Good	85.97%
5	Admission Procedure	49.12%	31.58%	10.53%	7.02%	Very Good and Good	80.70%
6	Fee structure	97.00%	2.75%	0.25%	0.00%	Very Good and Good	99.75%
7	Environment	96.25%	3.75%	0.00%	0.00%	Very Good and Good	100.00%
8	Infrastructure & Laboratory facilities	95.00%	3.00%	2.00%	0.00%	Very Good and Good	98.00%
9	Faculty	96.00%	2.00%	1.75%	0.25%	Very Good and Good	98.00%
10	Project Guidance	97.00%	2.75%	0.25%	0.00%	Very Good and Good	99.75%
11	Training & Placement	91.25%	4.75%	5.00%	0.00%	Very Good and Good	96.00%
12	Library	85.44%	11.05%	1.75%	0.00%	Very Good and Good	96.49%
13	Canteen Facilities	81.25%	14.75%	5.00%	0.00%	Very Good and Good	96.00%
14	Hostel Facilities	70.88%	18.60%	5.26%	3.51%	Very Good and Good	89.48%
15	Overall Rating of the College	96.25%	3.75%	0.00%	0.00%	Very Good and Good	100.00%
16	Any other suggestions/comments	Recorded		1		1 231120 0000	1
	Average Rating	1					94.72%

Scale for opinion of stakeholder (Student, Teachers, Parents and Alumni)			
A-> 100-80	B→ 79-60	C → 59 - 40	D -> Less than 40

Graphical Analysis of Alumni Feedback Response



Screen Shot of Online Analysis of Alumni Feedback Response



Analysis Report on the Alumni Feedback received (2019-20)

We have received feedback from 57 numbers of Alumni through online process by web link

Website address: https://www.vbmv.org/

Direct Link URL : https://vbmv.org/feedback/

The following are the observations of Alumni feedback;

- 1. Average Rating of Alumni Feedback Response found to be at 94.72%
- 2. Scale for Opinion of Alumni found to be at Rank 'A' (100-80).

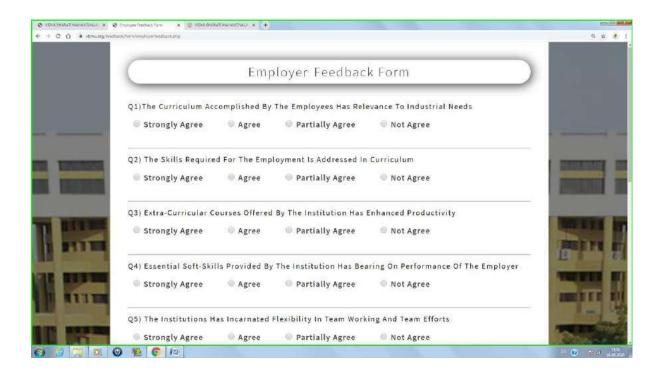
Feedback Committee Report 2019-20

Category : Employer Feedback

Total number of Employer recorded feedback : 15

Total number of questions attempted : 08

Feedback Type : Online

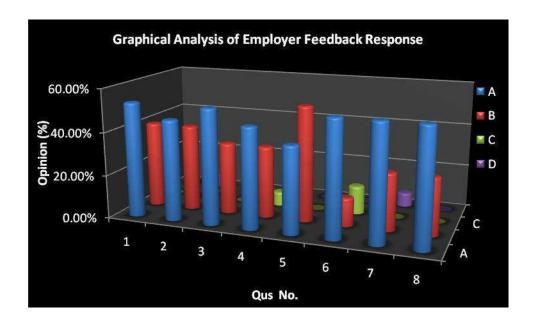


Tabular Analysis of Employer Feedback Response

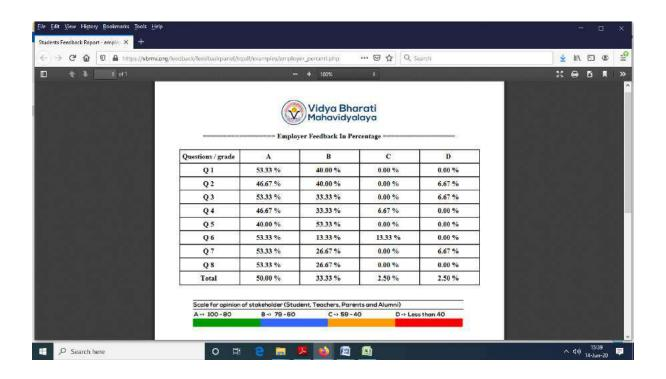
	Nature of Question	Opinions of Answer in Percentage				Scale of	% of
No.		Α	В	С	D	Opinion	Opinion
1	The curriculum accomplished by the employees has relevance to industrial needs	Strongly Agree	Agree	Neither Agree nor Disagree	Disagree	Strongly Agree & Agree	93.33%
		53.33%	40.00%	0.00%	0.00%		00.0070
2	The skills required for the employment is addressed in curriculum	Strongly Agree	Agree	Neither Agree nor Disagree	Disagree	Strongly Agree & Agree	
	cumcuran	46.67%	40.00%	0.00%	6.67%		86.67%
3	Extra-curricular courses offered by the institution has enhanced productivity	Strongly Agree	Agree	Neither Agree nor Disagree	Disagree	Strongly Agree & Agree	
		53.33%	33.33%	0.00%	6.67%		86.66%
4	Essential soft-skills provided by the institution has bearing on performance of the	Strongly Agree	Agree	Neither Agree nor Disagree	Disagree	Strongly Agree & Agree	
	employer	46.67%	33.33%	6.67%	0.00%	80.00	80.00%
5	The institutions has incarnated flexibility in team working and team efforts	Strongly Agree	Agree	Neither Agree nor Disagree	Disagree	Strongly Agree & Agree	93.33%
		40.00%	53.33%	0.00%	0.00%		
6	Necessary communication skills are provided by the institution	Strongly Agree	Agree	Neither Agree nor Disagree	Disagree	Strongly Agree & Agree	66.66%
		53.33%	13.33%	13.33%	0.00%		
7	Syllabus is Effective in Developing Skill Oriented	Strongly Agree	Agree	Partially Agree	Not Agree	Strongly Agree &	80.00%
	Human Resources.	53.33%	26.67%	0.00%	6.67%	Agree	
8	Syllabi need its revision for effective performances.	Strongly Agree	Agree	Partially Agree	Not Agree	Strongly Agree &	80.00%
		53.33%	26.67%	0.00%	0.00%	Agree	
9	Suggestions if any	Recorded	•	- 1	•	•	1
	Average Rating	<u> </u>					83.33

Scale for opinion o	i stakenoider (Student,	, Teachers, Parents and	Alumini)
A-> 100-80	B → 79-60	C→ 59-40	D→ Less than 40

Graphical Analysis of Employer Feedback Response



Screen Shot of Online Analysis of Employer Feedback Response



Analysis Report on the Employer Feedback received (2019-20)

We have received feedback from 15 numbers of Employer through online process by

Website address: https://www.vbmv.org/

Direct Link URL : https://vbmv.org/feedback/

The following are the observations of Employer feedback;

- 1. Average Rating of Employer Feedback Response found to be at 83.33%
- 2. Scale for Opinion of Employer found to be at Rank 'A' (100-80).
- **3.** Kindly more focus on the Industrial training to the students.

This report has been prepared by following members:

SN	Name of Teachers	Designation
1.	Dr. G. T. Lamdhade	Convener
2.	Dr. V. P. Shekokar	Member
3.	Dr. P. S. Bodkhe	Member
4.	Dr. Y. D. Akhare	Member
5.	Prof. S. M. Mohod	Member
6.	Dr. S. K. Rodde	Member

Date: 15.06.2020

Dr. R. M. Patil U Co-ordinator Internal Quality Assurance Cell Vidya Bharati Mahavidyalaya Camp, Amravati-444 602 (M.S.) College S

PRINCIPAL
VEDYA BHARATI MANAYEYALAYA
AMRAYATI